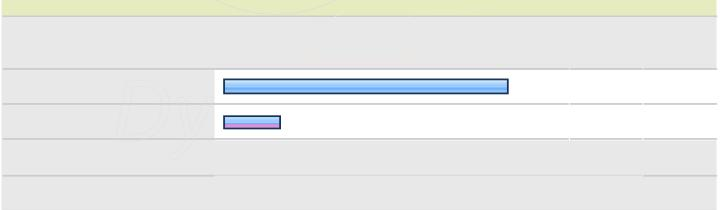
MSU Senior Survey

1. 1. Graduation Date

Month

		May			August		De	ecembei	r	Response Count
Please select the month and year that you plan to graduate:	6	2.0% (4	9)		5.1% (4)		32	2.9% (26))	79
Year										
	2012	2013	2014	2015	2016	2017	2018	2019	2020	Response Count
Please select the month and year that you plan to graduate:	0.0% (0)	0.0% (0)	0.0% (0)	0.0% (0)	31.6% (25)	65.8% (52)	2.5% (2)	0.0% (0)	0.0% (0)	79
							ans	wered q	uestion	7
							sk	kippe <mark>d</mark> q	uestion	

2. 2. Gender



3. 3. Ethnic Background			
		Response Percent	Response Count
White		84.8%	67
Black/African-American		11.4%	9
Asian		0.0%	0
Hispanic/Latino		1.3%	1
American Indian/Alaskan Native		0.0%	0
Native Hawaiian/Other Pacific Islander		0.0%	0
Two or more races		2.5%	2
	answe	red question	79
	skipp	ed question	0

4. 4. Are you a U.S. citize	n?			
			Response Percent	Response Count
Yes			100.0%	79
No			0.0%	0
		ar	nswered question	79
			skipped question	0


5. 5. What is your residen	cy classification at MSU?	
	Response Percent	Response Count
In-state	88.6%	70
Out-of-state	11.4%	9
International	0.0%	0
	answered question	79
	skipped question	0
Dy		

5. 5. What is your residency classification at MSU?	
answered question	79
skipped question	0

6. 6. Age			
		Response Percent	Response Count
24 or younger		72.2%	57
25-34		11.4%	9
35-44		11.4%	9
45 or older		5.1%	4
	answei	ed question	79
	skipp	ed question	0
		1	

7. 7. Has either of your parents received a bachelor's degree?

Respons Percen	-
Yes 38.0	% 30
No 62.0	% 49
answered question	n 79
skipped question	n 0




11. 11. Approximately what percent of your University Studies (general education) classes did you take at MSU?

	Response Percent	Response Count
Under 25%	63.4%	26
25-49%	17.1%	7
50-74%	19.5%	8
75-100%	0.0%	0
	answered question	41
	skipped question	38

12. 12. What has been your attendance status at MSU?

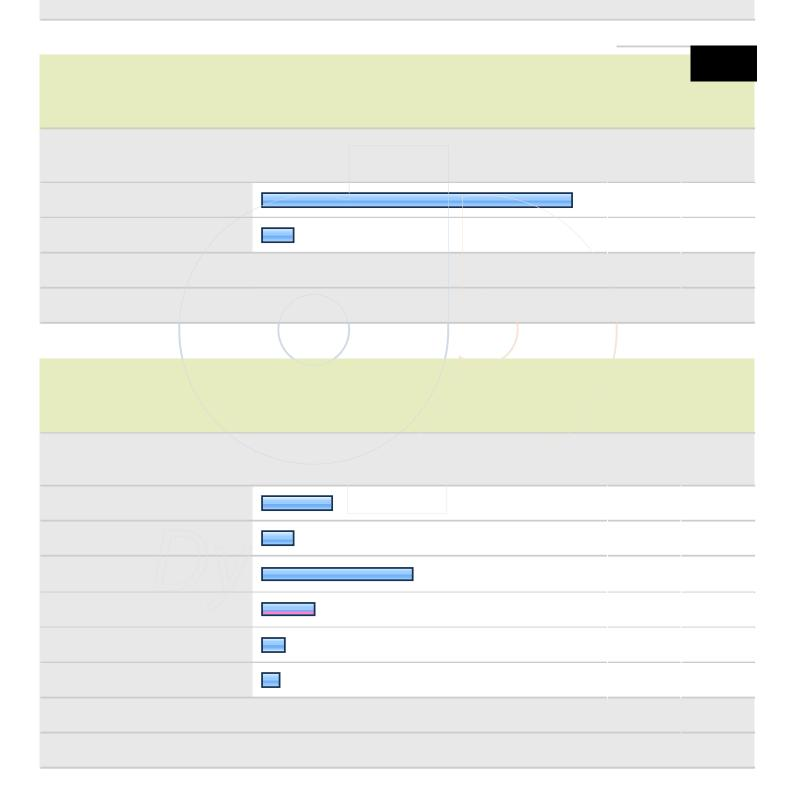
Response Count	Response Percent		
79	100.0%		Primarily full-time
0	0.0%		Primarily part-time
79	ed question	answei	
0	ed question	skipp	

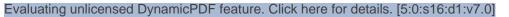
2016-17 °ìĐÓ (Bêối de Lourvey

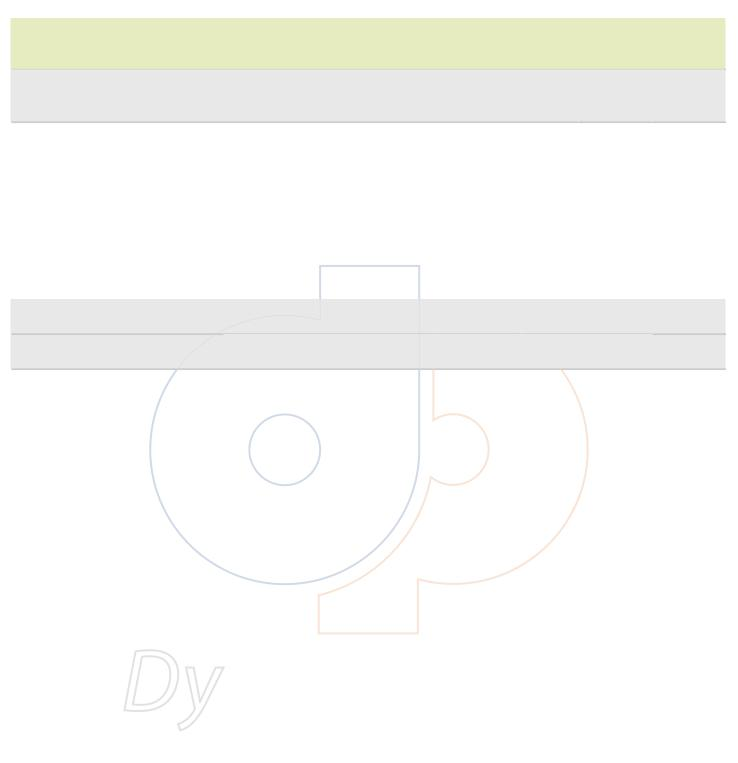



13. 13. In which Residential College are you a member?


answered question




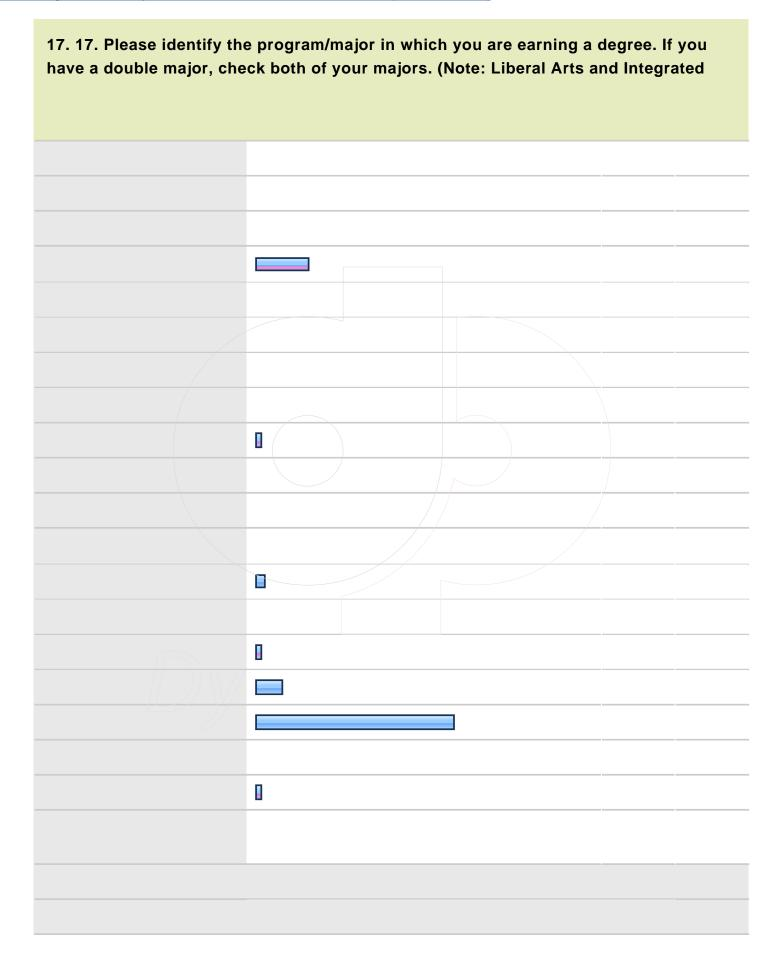















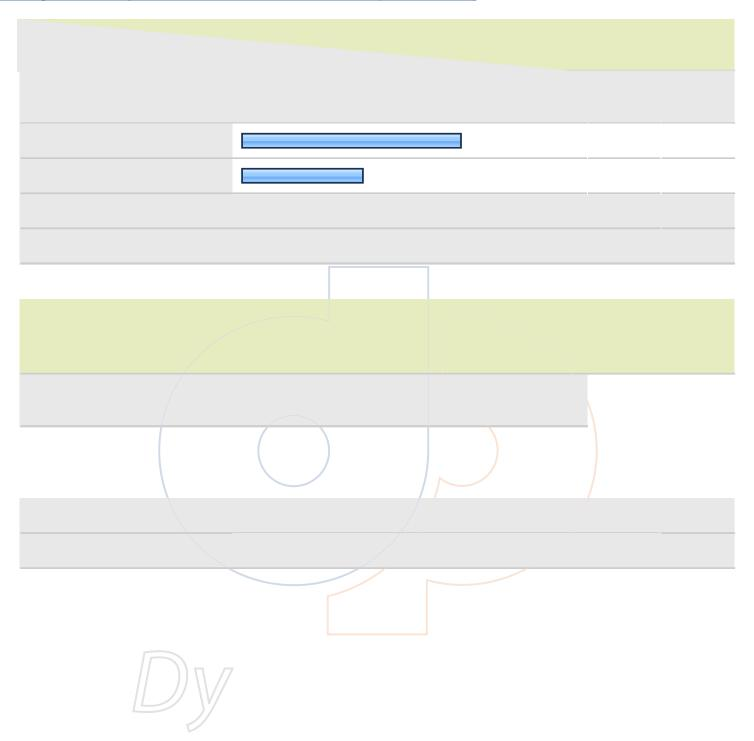


	Response Percent	Respons Count
Did not change major/area	45.6%	3
id not initially declare major/area	6.3%	
Changed major/area	48.1%	:
	answered question	-
	skipped question	

-	







Evaluating unlicensed DynamicPDF feature. Click here for details. [5:0:s16:d1:v7.0] 26. 28. Why did it take you an extra semester or more? Response Response Percent answered question 27 skipped question 52

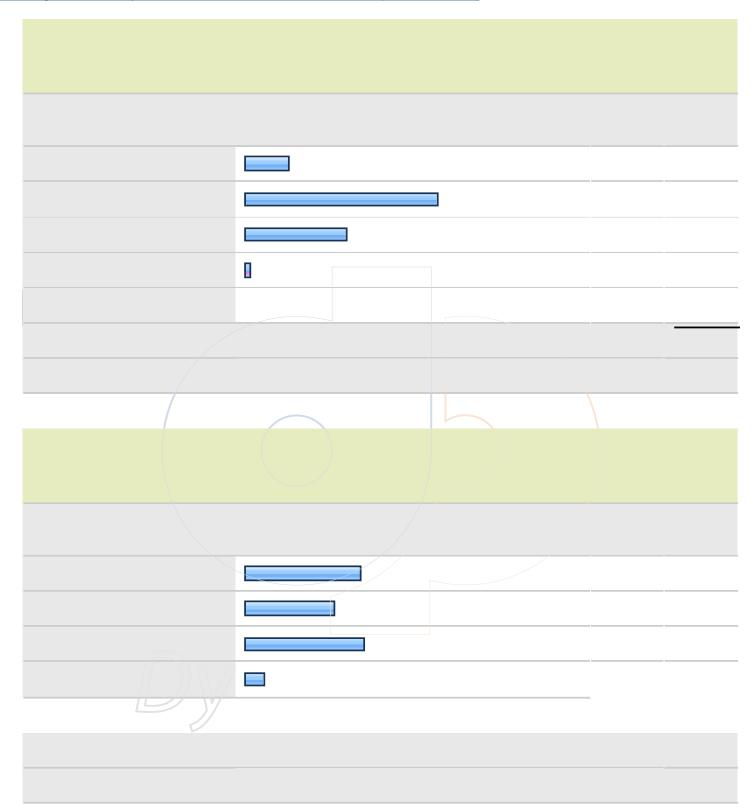
26. 28. Why did it take you an extra semester or more?	
answered question	27
skipped question	52

27. 29. Did you have trouble getting any course(s) you needed while at Murray State? Response Response Percent Count 6 Yes 7.7% 92.3% No 72 78 answered question skipped question 1 28. 30. Why did you have trouble getting the course? Response Response Percent Count The course was not offered the 16.7% 1 semester I needed it. The course was not offered at hours convenient to my work 50.0% 3 schedule. The course was not offered at hours suitable for my school 16.7% 1 schedule. All course sections were closed. 16.7% 1 I was unaware of the prerequisites

		for the course.
6	answered question	
73	skipped question	

0.0%

0




31. 33. Which statement best describes your experience with academic advising in your major/area?


	Response Percent	Response Count
Cannot judge; I did not make use of the opportunity.	1.3%	1
I was satisfied with information my adviser provided.	87.2%	68
Advice was inaccurate, incomplete, or misleading.	10.3%	8
My adviser was not available.	1.3%	1
	answered question	78
	skipped question	1
Dy		


31. 33. Which statement best describes your experience with academic advising in your major/area?

answered question	78
skipped question	1







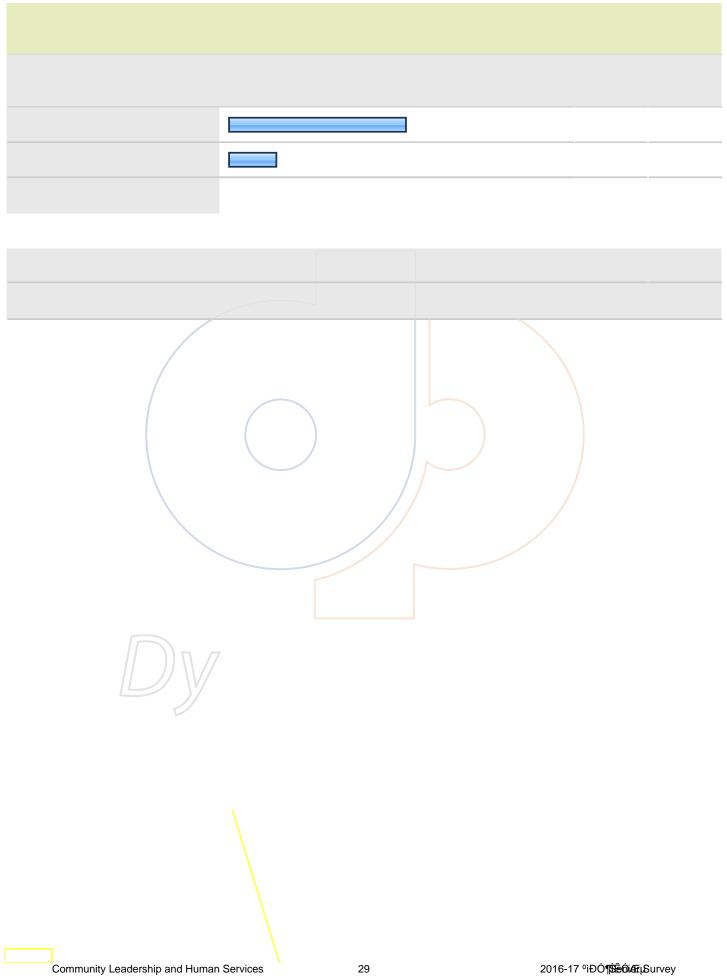


34. Questions 56-89For each of these services, activities or programs that you used, please indicate the extent to which you were satisfied that they met your needs. For those that you did not use, mark the "Did Not Use" option.

73	3.31	78.1% (57)	0.0% (0)	0.0% (0)	15.1% (11)	6.8% (5)	68. International student support services
73	3.11	13.7% (10)	0.0% (0)	9.6% (7)	57.5% (42)	19.2% (14)	69. Internet and wireless access for study and research needs
73	3.33	63.0% (46)	0.0% (0)	0.0% (0)	24.7% (18)	12.3% (9)	70. Intramural Sports and Recreation
73	3.31	78.1% (57)	0.0% (0)	0.0% (0)	15.1% (11)	6.8% (5)	71. LGBT programs
72	3.33	70.8% (51)	0.0% (0)	0.0% (0)	19.4% (14)	9.7% (7)	72. Lowry Center/Developmental courses and tutoring
73	3.46	19.2% (14)	0.0% (0)	0.0% (0)	43.8% (32)	37.0% (27)	73. Library
73	3.31	4.1% (3)	1.4% (1)	0.0% (0)	61.6% (45)	32.9% (24)	74. MSU web site
71	3.32	56.3% (40)	0.0% (0)	1.4% (1)	26.8% (19)	15.5% (11)	75. NCAA Sports
73	3.26	63.0% (46)	0.0% (0)	1.4% (1)	24.7% (18)	11.0% (8)	76. Online courses that are not Blackboard or Canvas
73	3.35	28.8% (21)	2.7% (2)	0.0% (0)	38.4% (28)	30.1% (22)	77. Public Safety/Security Services
72	3.37	2.8% (2)	0.0% (0)	1.4% (1)	58.3% (42)	37.5% (27)	78. Registration through myGate
73	3.38	46.6% (34)	0.0% (0)	1.4% (1)	30.1% (22)	21.9% (16)	79. Residential College programming and activities
73	3.16	8.2% (6)	0.0% (0)	8.2% (6)	60.3% (44)	23.3% (17)	80. Scholarships/grants/student employment
73	3.17	58.9% (43)	1.4% (1)	2.7% (2)	24.7% (18)	12.3% (9)	81. Services for non-traditional students
73	question	answered o					








35. 90. To what extent did you participate in Residential College activities?

answered question	73

36. 91. Which phrase best describes your opinion of Residential Colleges? Response Response Percent Count Not familiar with Residential 47.9% 35 Colleges Very positive 17.8% 13 Positive 30.1% 22 Negative 4.1% 3 Very negative 0 0.0% answered question 73 skipped question 6

37. 92. When you graduate how many times will you have studied abroad during your university career?


	Response Percent	Response Count
None	86.3%	63
One	11.0%	8
Two	2.7%	2
Three or more	0.0%	0
	answered question	73
	skipped question	6




38. Questions 93-102 The University has formulated ten desired "Characteristics of the Murray State University Graduate." Please indicate how effective your MSU experience was in enhancing your abilities in each area.

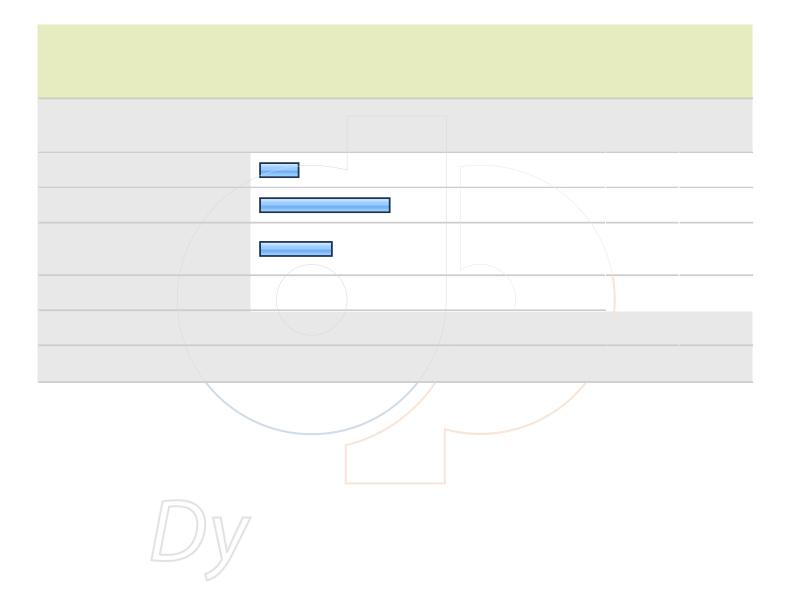
100. Understand the importance of the behaviors necessary to maintain a healthy lifestyle;	44.3% (31)	54.3% (38)	1.4% (1)	0.0% (0)	3.43	70
101. Demonstrate mastery of a chosen field of study;	47.1% (33)	52.9% (37)	0.0% (0)	0.0% (0)	3.47	70
102. Value intellectual pursuit and continuous learning in a changing world.	45.7% (32)	52.9% (37)	1.4% (1)	0.0% (0)	3.44	70
				answered	d question	70
				skipped	d question	9
DV						








	· · · · · · · · · · · · · · · · · · ·






45. 17. Please identify the program/major in which you are earning a degree. If you have a double major, check both of your majors. (Note: Liberal Arts and Integrated Studies Students, check Liberal Arts or Integrated Studies. Do not check your field of study as a major.)

		Response Percent	Response Count
Accounting		0.0%	0
Advertising		0.0%	0
Business Administration (associate's)		0.0%	0
Business Administration (bachelor's)		0.0%	0
Business GIS (certificate)		0.0%	0
Computer Information Systems		0.0%	0
Computer Science		0.0%	0
Economics		0.0%	0
Finance		0.0%	0
Graphic Communications Media		0.0%	0
International Business		0.0%	0
Journalism		0.0%	0
Management		0.0%	0
Marketing		0.0%	0
Organizational Communication		0.0%	0
Public Relations		0.0%	0
Television Production		0.0%	0
Telecommunications Systems Mgmt		0.0%	0
	answei	ed question	0
	skipp	ed question	79

Career & Technical Education (associate's)		0.0%	0
Career & Technical Education (bachelor's)		0.0%	0
Criminal Justice		0.0%	0
Elementary School Education		0.0%	0
Health & Physical Education		0.0%	C
Interdisciplinary Early Childhood Education		0.0%	0
Learning & Behavior Disorders		0.0%	C
Middle School Education		0.0%	

45. 17. Please identify the program/major in which you are earning a degree. If you have a double major, check both of your majors. (Note: Liberal Arts and Integrated Studies Students, check Liberal Arts or Integrated Studies. Do not check your field of study as a major.)

Sociology			0.0%	0
History			0.0%	0
Liberal Arts			0.0%	0
French			0.0%	0
German			0.0%	0
Japanese			0.0%	0
Spanish			0.0%	0
Music			0.0%	0
Music Business			0.0%	0
Psychology			0.0%	0
Theatre		/	0.0%	0
Biology			0.0%	0
Wildlife & Conservation Biology			0.0%	0
		answere	d question	0
		skippe	d question	79



45. 17. Please identify the program/major in which you are earning a degree. If you have a double major, check both of your majors. (Note: Liberal Arts and Integrated Studies Students, check Liberal Arts or Integrated Studies. Do not check your field of study as a major.)

0	0.0%	Integrated Studies (BIS)
0	0.0%	General Studies (associate's)
0	answered question	
79	skipped question	